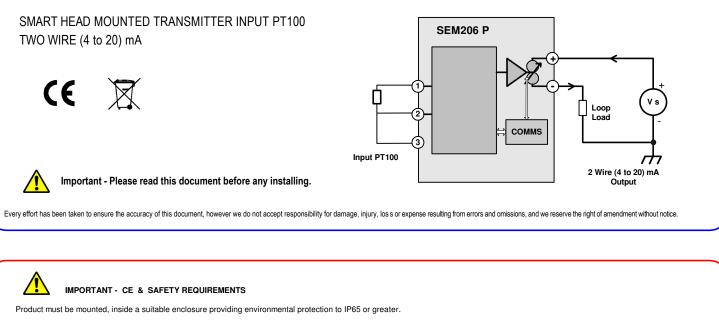


Status Instruments Ltd, Green Lane Business Park, Green Lane, Tewkesbury, Gloucestershire, UK, G L20 8DE Web Page: www.status.co.uk email : sales@status.co.uk Technical Support : support@status.co.uk Tel: +44 (0) 1684 296818 Fax: +44 (0) 1684 293746

SEM206/P USER GUIDE



To maintain CE EMC requirements, input wires must be less than 3 metres.

The product contains no serviceable parts, or internal adjustments. no attempt must be made to repair this product. Faulty units must be returned to supplier for repair.

This product must be installed by a gualified person. All electrical wiring must be carried out in accordance with the appropriate regulations for the place of installation.

Before attempting any electrical connection work, please ensure all supplies are switched off.

ABSOLUTE MAXIMUM CONDITIONS (To exceed may cause damage to the unit) :-

Supply Voltage Current with over voltage Input Voltage Ambient

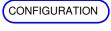
 \pm 30 V dc $\,$ (Protected for over voltage and reverse connection) ± 100 mA ±3 V between any terminals Temperature (-40 to 85) ℃ Humidity (10 to 95) % RH (Non condensing)

PRODUCT SPECIFICATION

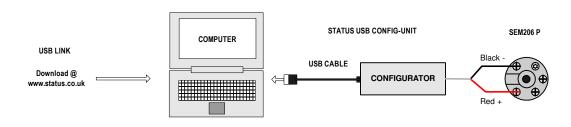
Please refer to the product data sheet for full specification, available to down load at www.status.co.uk.

RECEIVE AND UNPACKING

Please inspect the packaging and instrument thoroughly for any signs of transit damage. If the instrument has been damaged, please notify your supplier immediately.



IMPORTANT Do not attempt to configure the SEM206 P when connected to a loop supply.



The following parameter can be configured by simply entering as prompted by the software package.

· Low range

High range Units (℃, °F)

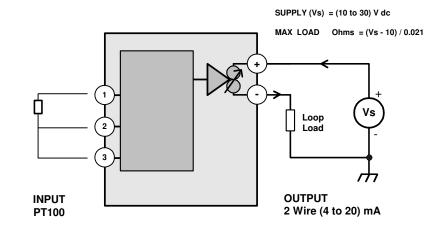
· Burnout (direction of output current on sensor burnout)

ELECTRICAL INSTALLATION



TURN OFF SUPPLY BEFORE WORKING ON ANY ELECTRICAL CONNECTION

Screw Driver



INPUT CONNECTION

PT100 wire must be equal length and type . To maintain CE compliance cable length must be less than 3Metres.

OUTPUT CONNECTION

Use twisted pair or screened cables for cable lenghts greater than 30 Metres. Max cable lenght 1000 Metres. Ensure loop is grounded at one point.